

## **Greater Cleveland Regional Transit Authority**

Discussion of Results of Regional On-Board Transit Survey -and-Demonstration of Data Analysis Tool

Planning & Development Committee April 1, 2014



#### On-Board Survey - Overview

- Funded w/ NOACA pass-thru STP funds
- Collected on all *fixed routes* for transit agencies in NOACA region

Agency	# and % of Surveys Collected
GCRTA	30,846 (96.4%)
Laketran	822 (2.6%)
Lorain County Transit	199 (0.6%)
Medina County Public Transit	70 (0.2%)
Brunswick Transit Alternative	58 (0.2%)



#### On-Board Survey - Overview

- Questions on travel patterns, transit usage and demographics
  - Followed FTA requirements
- Data will be used to update NOACA's Travel Demand Model
  - Forecasts ridership to help secure federal funding for future capital projects



#### On-Board Survey – Contract Details

- Contract awarded on August 21, 2012 to ETC Institute (\$947,893.00)
  - No Change Orders increasing contract amount
- Approx. \$210,000 paid to local surveyors (22% of total contract amount)
  - Approx. 15,000 hours of local labor
- ETC hired 2 local surveyors to full-time positions supervising surveys in other cities



#### On-Board Survey – Data Collection

- Data collected from September 2012 through October 2013
- Tablet PCs used for data collection
  - 86% Response Rate
- Nearly 32,000 surveys collected
  - Over DOUBLE the contracted goal

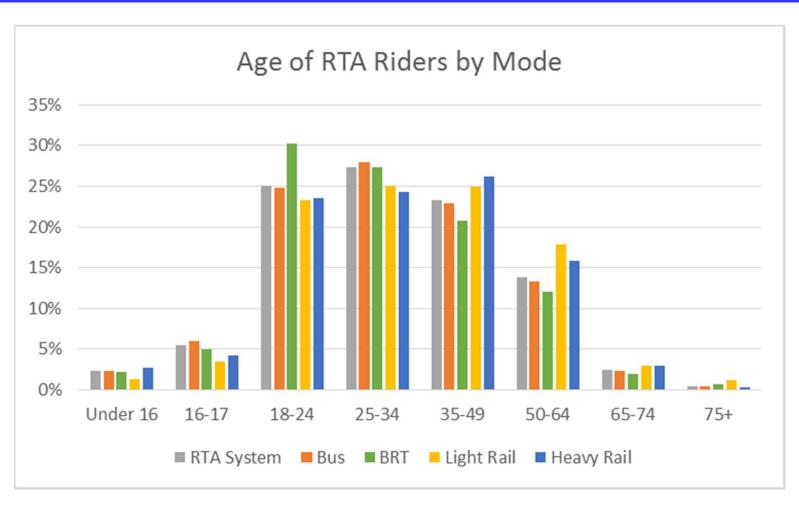






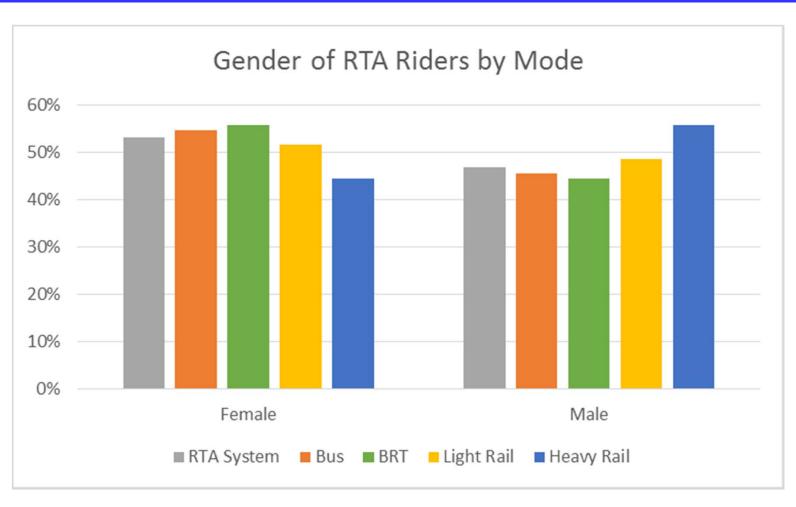


## On-Board Survey – Results Age



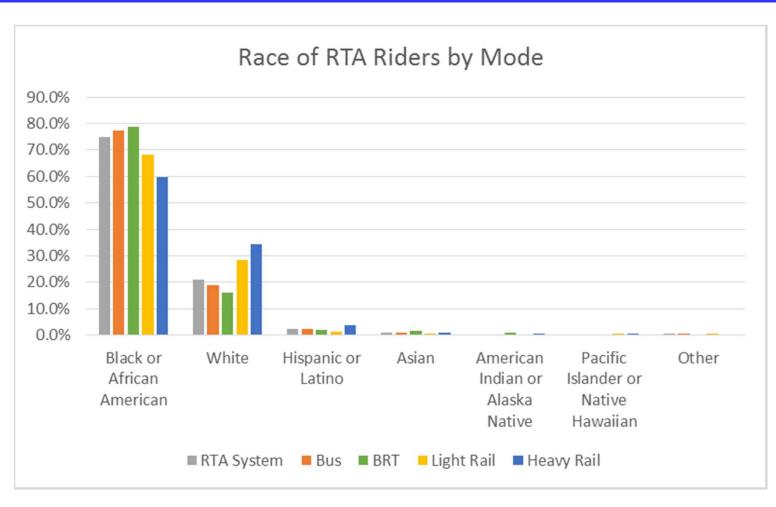


## On-Board Survey – Results Gender



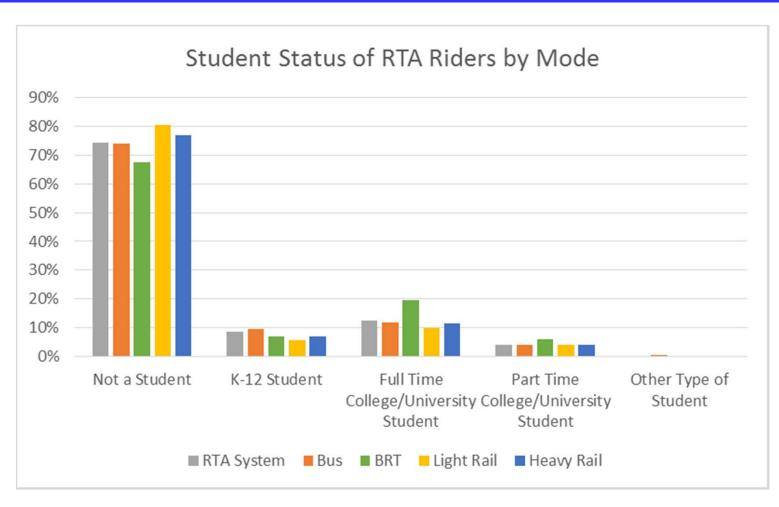


## On-Board Survey – Results Race



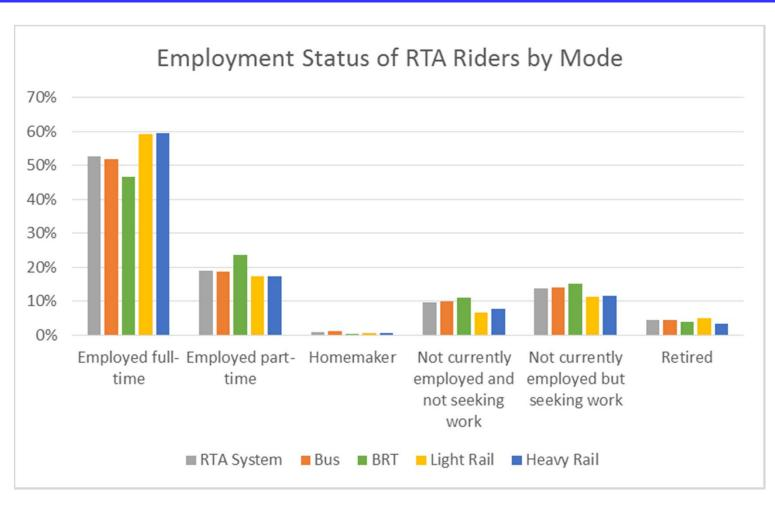


## On-Board Survey – Results Student Status



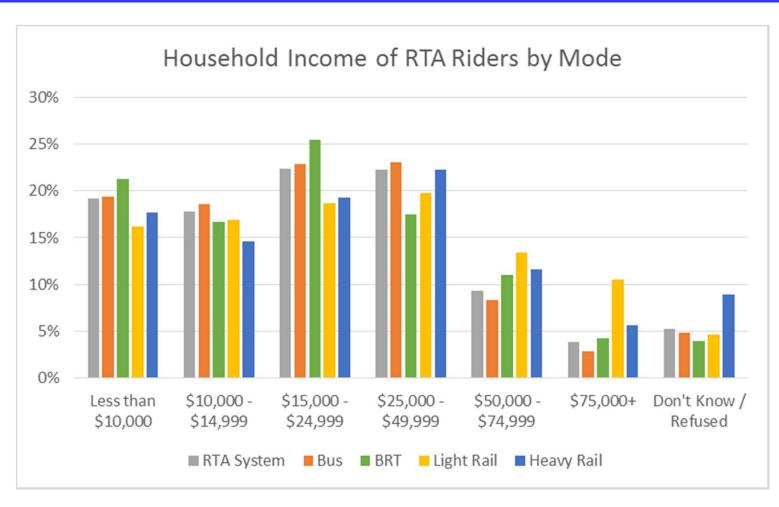


### On-Board Survey – Results Employment Status



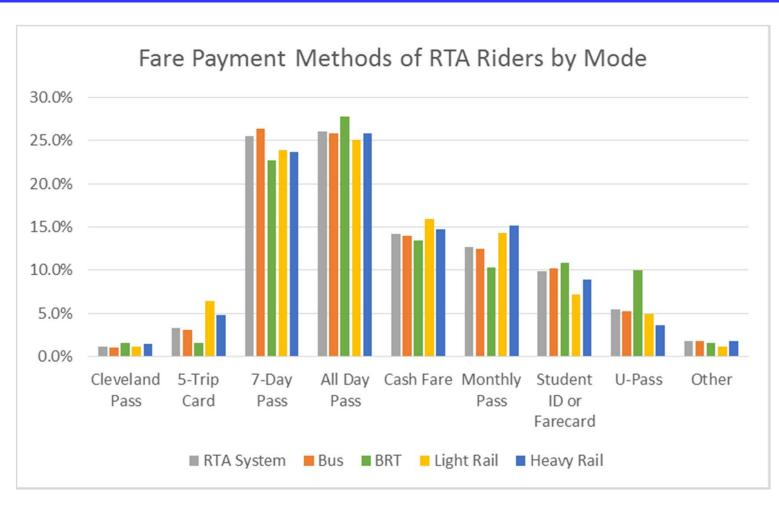


### On-Board Survey – Results Income



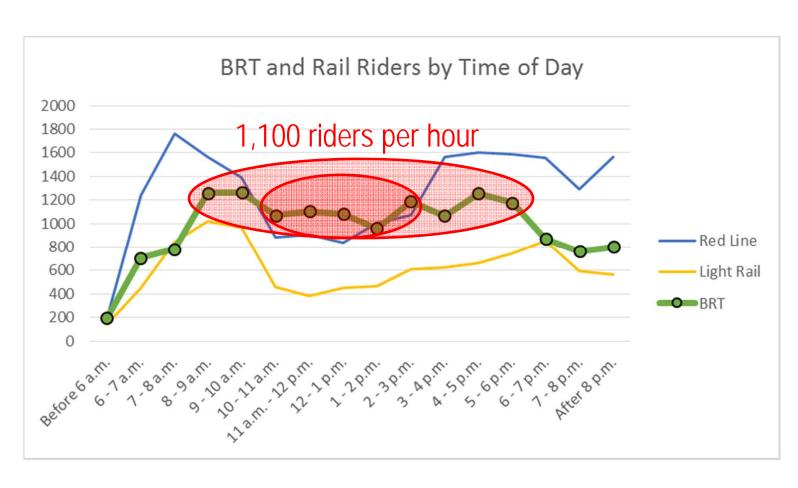


# On-Board Survey – Results Fare Payment



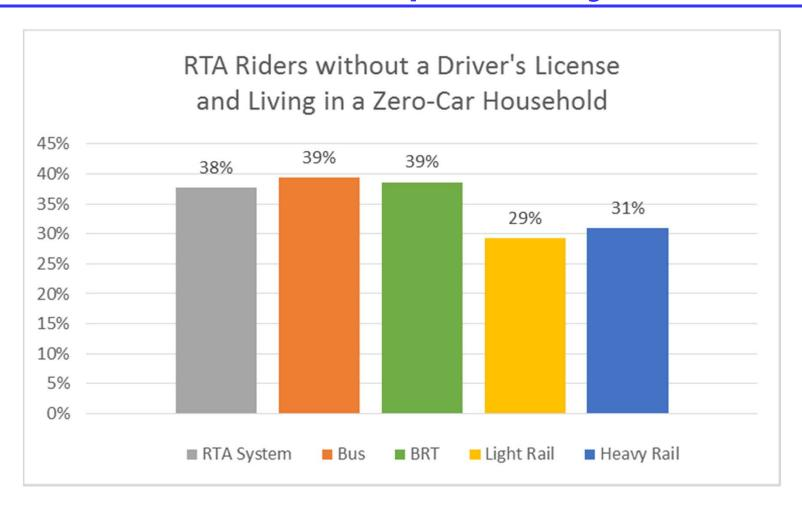


## On-Board Survey – Results HealthLine Ridership





# On-Board Survey – Results Transit Dependency





#### On-Board Survey – Deliverables

- Final Database: February 28
- Data Visualization Tool: March 25
  - Online tool to assist with data analysis
  - Webinar training for RTA staff being scheduled for early April
- Final Report: By Early April



### **On-Board Survey**

Thank you!

Questions?