



Technical Report NREL/TP-5600-58615 May 2013

Stationary Fuel Cell System Composite Data Products

Data Through Quarter 4 of 2012

C. Ainscough, J. Kurtz, and G. Saur

NOTICE

This report was prepared as an account of work sponsored by an agency of the United States government. Neither the United States government nor any agency thereof, nor any of their employees, makes any warranty, express or implied, or assumes any legal liability or responsibility for the accuracy, completeness, or usefulness of any information, apparatus, product, or process disclosed, or represents that its use would not infringe privately owned rights. Reference herein to any specific commercial product, process, or service by trade name, trademark, manufacturer, or otherwise does not necessarily constitute or imply its endorsement, recommendation, or favoring by the United States government or any agency thereof. The views and opinions of authors expressed herein do not necessarily state or reflect those of the United States government or any agency thereof.

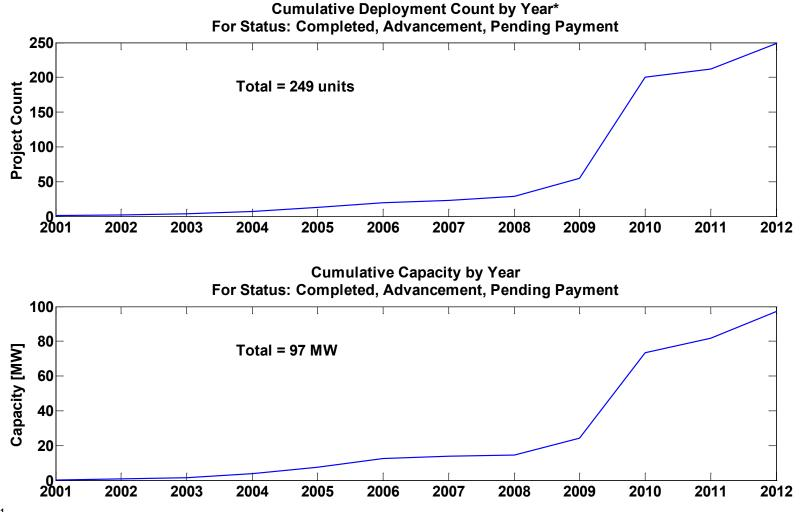
Available electronically at <u>http://www.osti.gov/bridge</u> Available for a processing fee to U.S. Department of Energy and its contractors, in paper, from: U.S. Department of Energy Office of Scientific and Technical Information P.O. Box 62 Oak Ridge, TN 37831-0062 phone: 865.576.8401 fax: 865.576.5728 email: <u>mailto:reports@adonis.osti.gov</u>

Available for sale to the public, in paper, from: U.S. Department of Commerce National Technical Information Service 5285 Port Royal Road Springfield, VA 22161 phone: 800.553.6847 fax: 703.605.6900 email: <u>orders@ntis.fedworld.gov</u> online ordering: http://www.ntis.gov/help/ordermethods.aspx

Cover Photos: (left to right) PIX 16416, PIX 17423, PIX 16560, PIX 17613, PIX 17436, PIX 17721

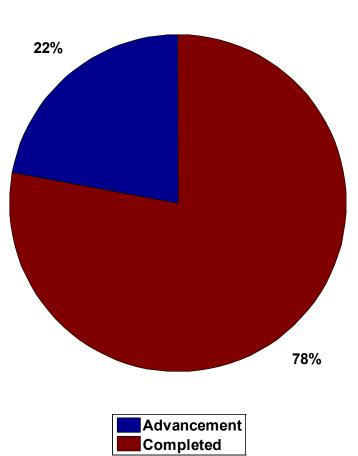
Printed on paper containing at least 50% wastepaper, including 10% post consumer waste.

CDP-STAT-01 Fuel Cell Stationary Systems Deployed by Year



NREL cdp_stat_01 Created: Mar-25-13 9:10 AM | Data Through: 2012Q4

CDP-STAT-02 Stationary Fuel Cell System Count by Status



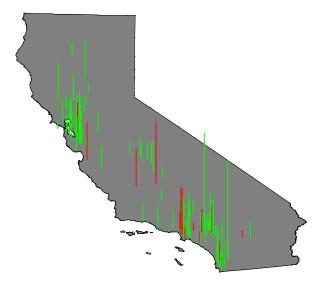
Deployment Count By Status*

NREL cdp_stat_02 Created: Mar-25-13 9:10 AM | Data Through: 2012Q4

CDP-STAT-03 Location of Stationary Fuel Cell Systems Analyzed

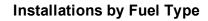
CA Stationary Fuel Cell Installations* (2001 - 2012)

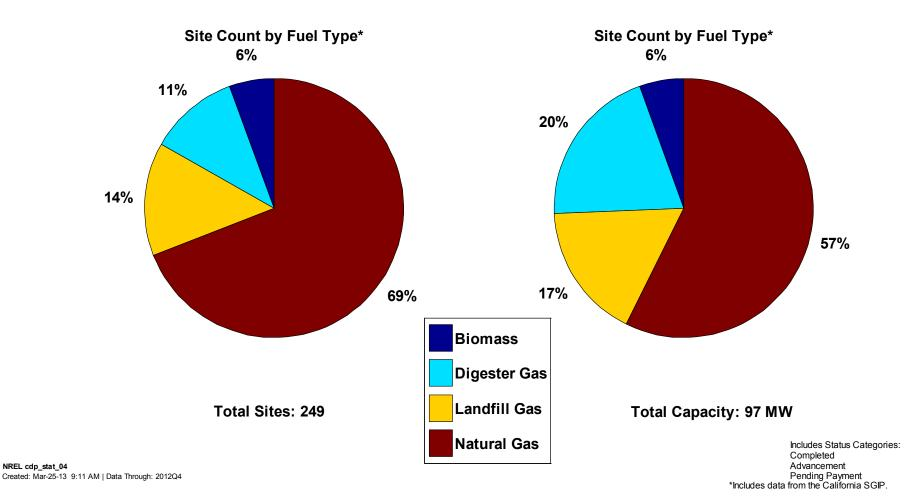
— Advancement — Completed



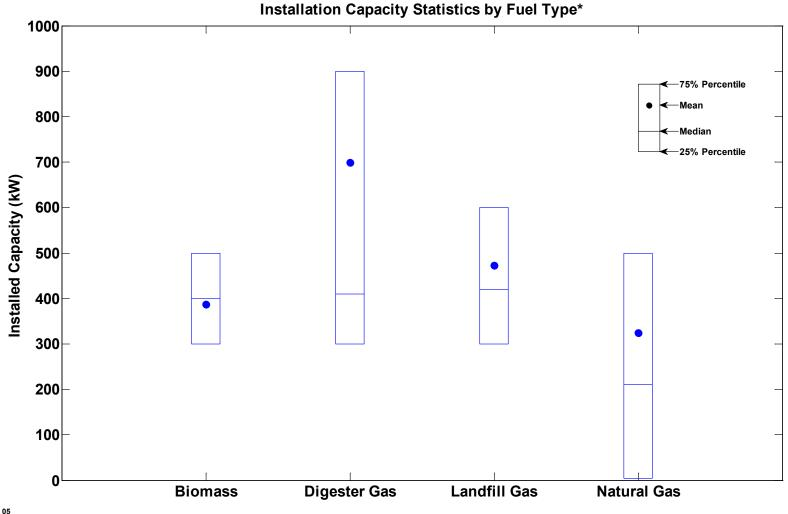
NREL cdp_stat_03 Created: Mar-25-13 9:48 AM | Data Through: 2012Q4

CDP-STAT-04 Stationary Fuel Cell System Count and Capacity by Fuel Type



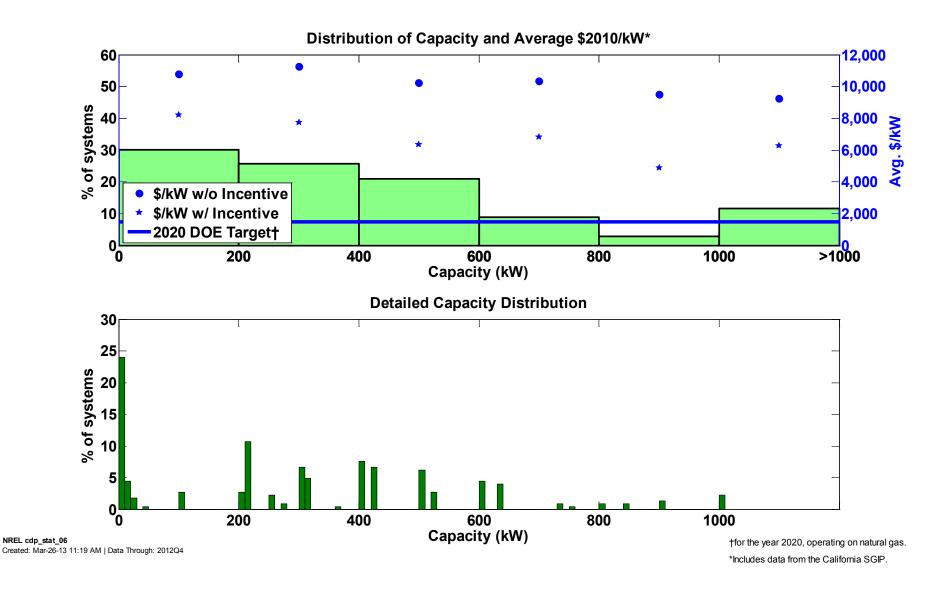


CDP-STAT-05 Fuel Type Capacity



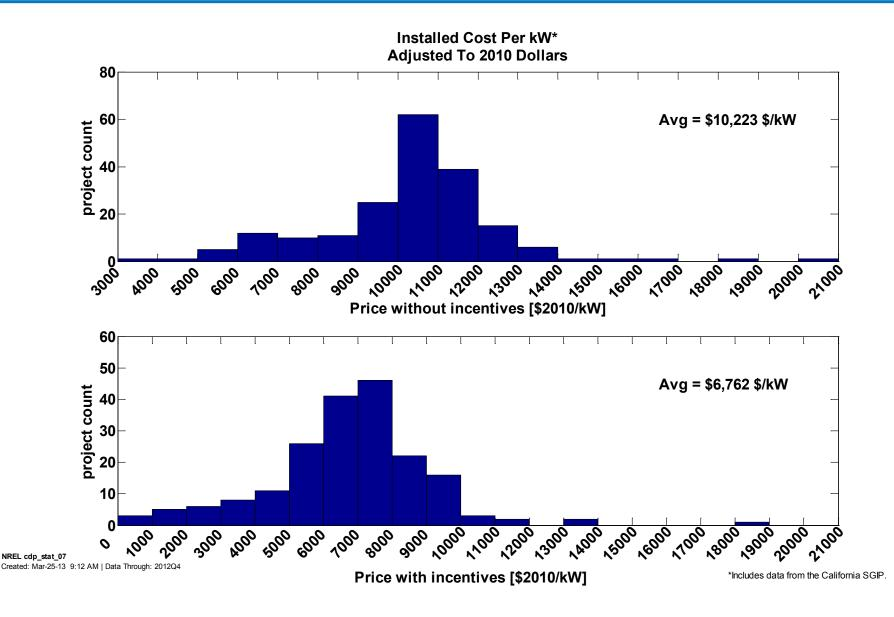
NREL cdp_stat_05 Created: Mar-25-13 9:11 AM | Data Through: 2012Q4

CDP-STAT-06 Fuel Cell Stationary Capacity and Average Prices

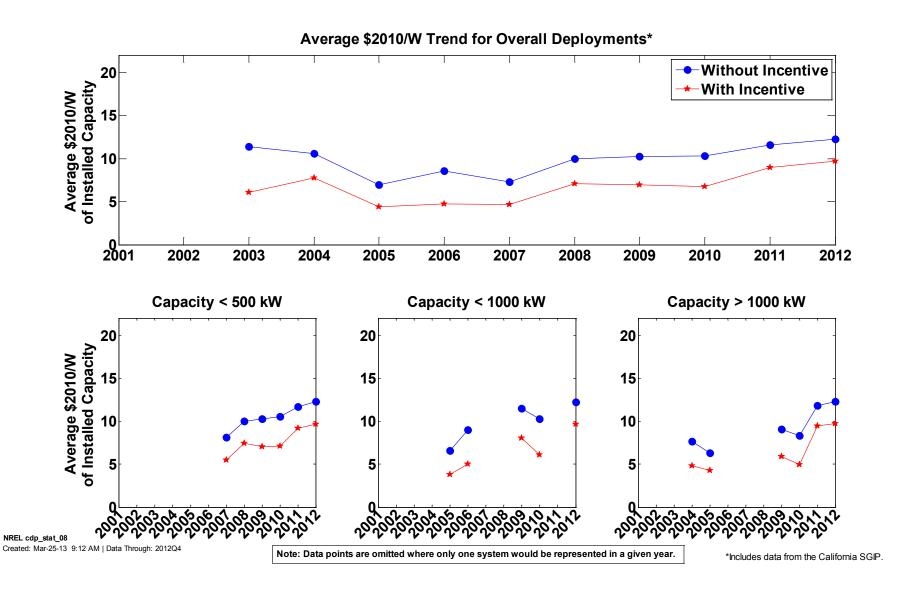


CDP-STAT-07

Distribution of Stationary Fuel Cell Install Price with and without Incentives

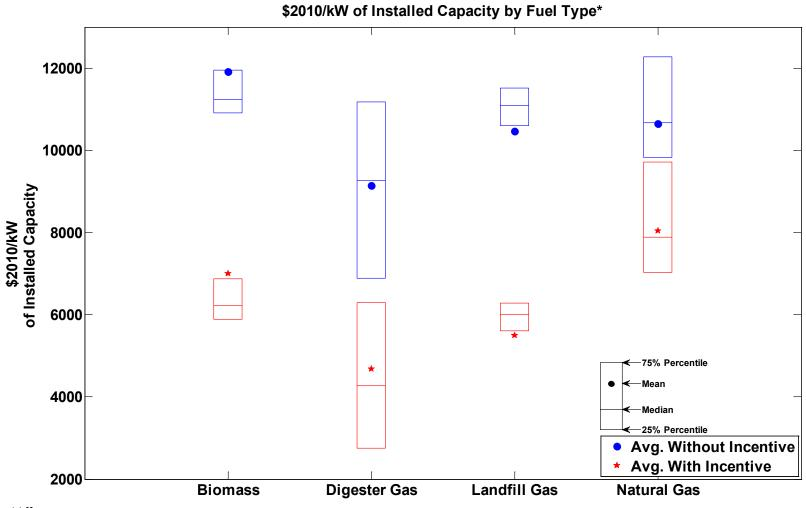


CDP-STAT-08 Stationary Fuel Cell Install Price Over Time with and without Incentives



CDP-STAT-09

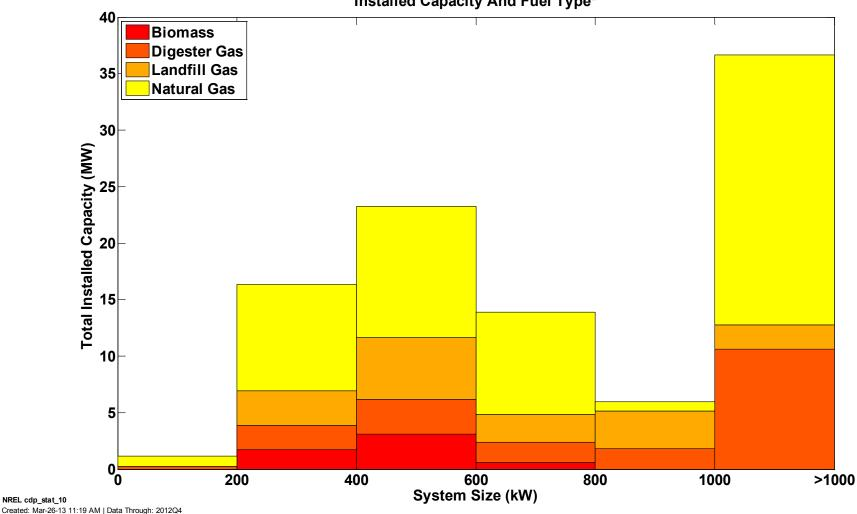
Stationary Fuel Cell Install Price by Fuel Type with and without Incentives



NREL cdp_stat_09 Created: Mar-25-13 9:13 AM | Data Through: 2012Q4

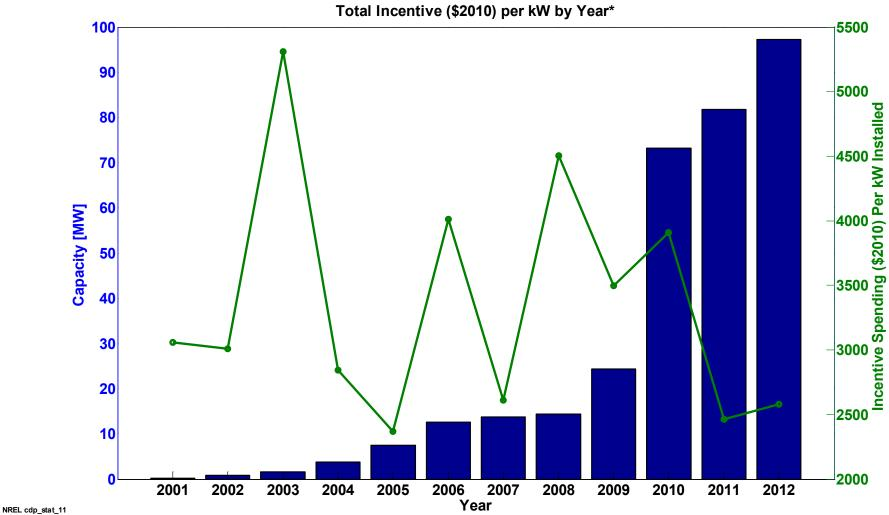
^{*}Includes data from the California SGIP.

CDP-STAT-10 Installed Capacity and Fuel Type



Installed Capacity And Fuel Type*

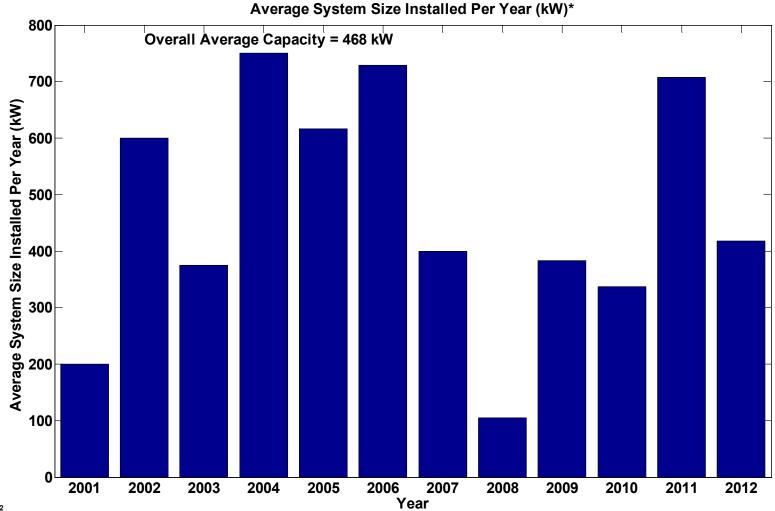
CDP-STAT-11 Total Incentive Spending (\$2010) Per kW by Year



Created: Mar-26-13 11:29 AM | Data Through: 2012Q4

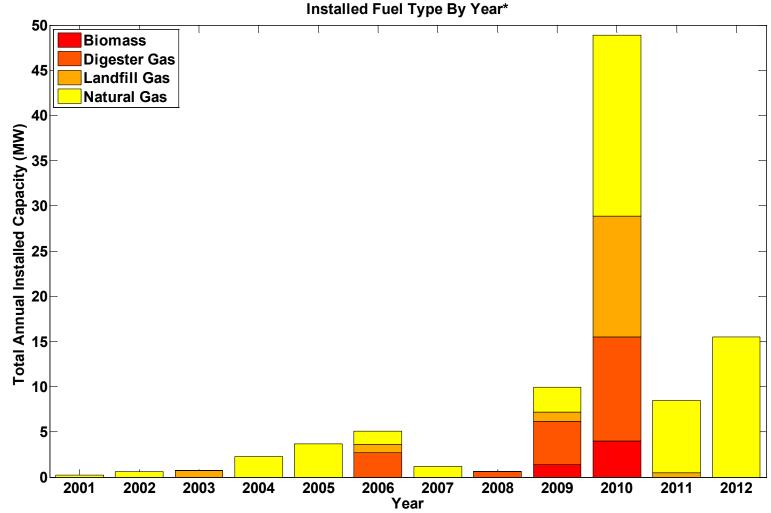
^{*}Includes data from the California SGIP.

CDP-STAT-12 Average System Size Installed Per Year (kW)



NREL cdp_stat_12 Created: Mar-25-13 9:14 AM | Data Through: 2012Q4

^{*}Includes data from the California SGIP.



NREL cdp_stat_13 Created: Mar-25-13 9:14 AM | Data Through: 2012Q4

^{*}Includes data from the California SGIP.